

Automatic slag filter Stainless steel candle filter

Product Overviews

Fully automatic back-washing filter - computer programme control: Automatic filtration, automatic identification of differential pressure, automatic back-washing, automatic discharge, low operating costs.

High efficiency and low energy consumption: large effective filtration area and low back-washing frequency; Small discharge volume and small system

Large filtration area: the machine is equipped with multiple filter elements in the whole space of the tank, making full use of the filtration space. The effective filtration area is generally 3 to 5 times the inlet area, with low back-washing frequency, low resistance loss, and significantly reduced filter size.

Good back-washing effect: Unique filter structure design and cleaning control mode make the back-washing intensity high and cleaning thorough.

Self-cleaning function: the machine uses its own filtered water, self-cleaning cartridge, do not need to remove the cartridge cleaning, and do not need to configure another cleaning system.

Continuous water supply function: There are several filter elements in the tank of this machine working at the same time. When back-washing, each filter element is cleaned one by one, while the other filter elements continue to work, so as to achieve continuous water supply.

Automatic backwash function: The machine monitors the pressure difference between the clear water area and the muddy water area through the differential pressure controller. When the pressure difference reaches the set value, the differential pressure controller outputs a signal, and then the microcomputer electronic control box controls the back-washing mechanism to start and close, realizing automatic back-washing.

High-precision and reliable filtration: The automatic backwashing filter can be equipped with various forms of filter elements according to the solid particle size and PH value of the fluid. Metal powder sintered filter element (pore size 0.5-5UM), stainless steel wire mesh sintered filter element (pore size 5-100UM), stainless steel wedge mesh (pore size 10-500UM), PE polymer sintered filter element (pore size 0.2-10UM).

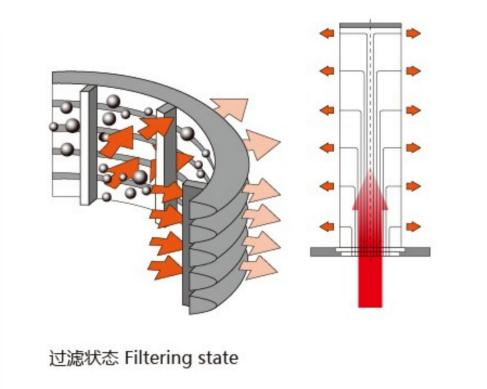
Operational safety: The machine is designed with a safety protection clutch to protect the machine from overload resistance during backwashing work and to cut off the power in time to protect the mechanism from damage.

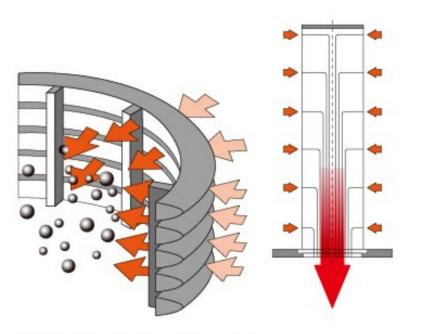






Filtration process





反冲洗状态 Backwashing state

Product Features

Sewage Outlet Size	
Applicable Liquid	High flow and speed. Low viscosity liquid ((100mPa.s), Impurity Content < 1000ppm)
Filtration Accuracy	0.5-200µm

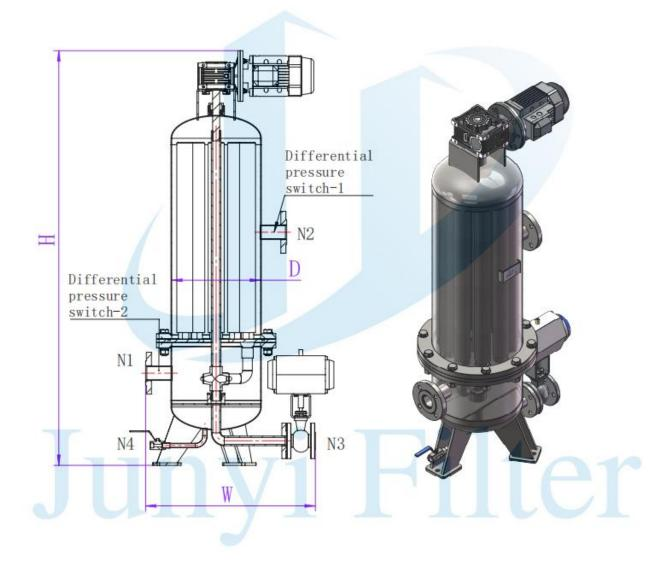
Design Working Pressure	1.0-1.6MPa				
Filtration Temperature	0-200°C				
Cleaning Pressure	50-100KPa				
Differential					
Differential pressure	Differential pressure switch/Pressure transmitter/Differential pressure transmitter				
controller					
Inlet and Outlet	Flange, Internal Thread, Outer Thread, quick-load				
Connections					
Flange	HG20592-2009, ANSI, JIS, DIN				
Optional Filter Element	PE/PP Sintered Filter Element, Metal Sintered Wire Mesh Filter Element, Stainless Steel Powder Sintered Filter				
	Element, Titanium Alloy Powder Sintered Filter Element				
Shell Material	304/316L/CS				
Backwash Swivel Arm	304/316L				
Material					
Sealing material	NBR/EPDM/VITON/Silicone rubber/ FK/PM				
Shaft seal material	NBR/PU/VITON				
Blowdown valve	Texture: 304/316 Structure: Ball valve, butterfly valve Structure: Pneumatic, electric				
Voltage	Control system 220V AC ; Customized according to client requirements				
Production Mode	ODM/OEM/OBM				

Application areas of backwashing filters

Industrial filtration applications: cooling water filtration; protection of spray nozzles; tertiary treatment of sewage; municipal water reuse; workshop water; R'O system pre-filtration; pickling; paper white water filtration; injection moulding machines; pasteurisation systems; air compressor systems; continuous casting systems; water treatment applications; refrigeration heating water systems. Irrigation filtration applications: groundwater; municipal water; rivers, lakes and sea water; orchards; nurseries; greenhouses; golf

courses; parks.

Backwash Filter Outline Diagram



Backwash filter parameter table

Model	Cartridges number	Cartridge Size	Overall dimension	Pipe diameter	Flow arte
					(m3/h)

			Н	W	D	N1/N2	N3	
JY-BWF-300	С	Ø60*L7500	1690	430	300	DN50/80	DN50	50
JY-BWF-350	10		1720	480	350	DN80/100	DN50	56
JY-BWF-400	12		1760	530	400	DN100/150	DN50	100
JY-BWF-500	18		1860	650	500	DN200	DN80	150
JY-BWF-600	24		1930	750	600	DN250	DN80	250
JY-BWF-700	24		2040	860	700	DN300	DN100	400
JY-BWF-800	27	Ø60*L1000	2175	960	800	DN350	DN100	500
JY-BWF-1000	33		2310	1180	1000	DN400	DN100	1000
JY-BWF-1200	52		2070	1380	1200	DN500	DN100	1500

Tel. +86 021-51863216 +86 13916593699

Email. junyifilter@junyigl.com

Address: Shanghai China

Shanghai Junyi filtration equipment Co., LTD